## APPLIANCE OF METAHEURISTIC ALGORITHMS FOR IMPROVING THE DESIGN OF A WIND POWER GENERATION SYSTEM IN THE INDIAN STATE OF TAMIL NADU

Prasun Bhattacharjee<sup>4</sup>

Rabin K. Jana<sup>5</sup>

Somenath Bhattacharya<sup>6</sup>

### Abstract

Wind power is significant and consistently expanding renewable energy generation technology. For progressing the environment-friendly changeover of the electricity generation trades as recommended by the Paris agreement of 2015, wind power generation farms need to remain financially viable through effective optimization of their layouts. This paper aspires to enhance the annual profit of an onshore wind power generation site at Kayathar town in the Indian state of Tamil Nadu by employing artificial intelligence-enabled metaheuristic algorithms like Genetic Algorithm and Binary Particle Swarm Optimization Algorithm. The optimization outcomes have been compared for three randomly selected terrain settings. The evaluation solutions confirm the enhanced capability of the Genetic Algorithm over the Binary Particle Swarm Optimization Algorithm for improving the profitability of the proposed wind farm in India.

**Keywords**: Annual Profit, Binary Particle Swarm Optimization, Genetic Algorithm, Profit Expansion, Wind Farm.

## JEL Classification: -

### 1. Introduction

The utilization of energy is regarded as one of the several crucial facets of the fiscal expansion of every present-day nation. As the global energy generation expanded from 8794 Mtoe in 1990 to 14410 Mtoe in 2019 with the intensification of economic activities, the conventional energy reserves are exhausting at an unprecedented pace. Renewable energy generation methods suggest a prosperous substitute amidst escalating worldwide anxiousness for the undependable supply of hydrocarbon-based fuels and their menacing consequences on the environment. The outlay of wind power has decreased noticeably over the preceding decades around the globe. Outstandingly, throughout the Covid-19 linked

<sup>&</sup>lt;sup>4</sup> Ph.D. Scholar, Jadavpur University, prasunbhatta@gmail.com

<sup>&</sup>lt;sup>5</sup> Assistant Professor, Indian Institute of Management Raipur, rkjana1@gmail.com

<sup>&</sup>lt;sup>6</sup> Associate Professor, Jadavpur University, snb\_ju@yahoo.com

restraints in 2020, the appliance of renewable power technologies underwent a surge of 3% while the requirement of all hydrocarbon-based fuels nosedived throughout the world.

The incessant discharge of  $CO_2$  and other greenhouse gases into the atmosphere due to human actions are escalating average surface air temperature and abnormal weather patterns which further cause the climate change of the Earth. Due to the worldwide concern for the limited reserve of traditional fossil fuels and their critical consequences on ecology, renewable energy resources present prosperous substitutes for the international scientific society.

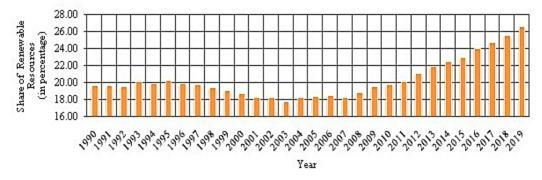


Figure 1: Yearly Statistics of Share of Renewable Resources in Global Energy Production from 1990 to 2019

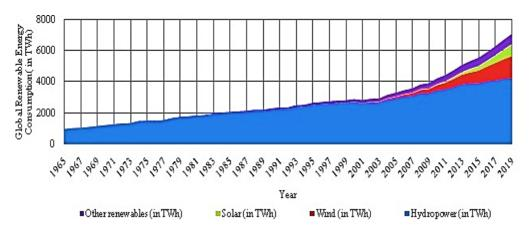


Figure 2: Yearly Statistics of Global Renewable Energy Consumption from 1965 to 2019

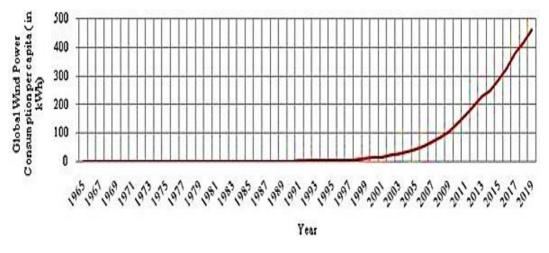


Figure 3: Yearly Statistics of Global Wind Power Consumption Per Capita from 1965 to 2019

The Wind Power Generation (WPG) market, which remained principally dominated by European nations and the USA till the first decade of the present century, is at present tremendously influenced by Asian countries like the People's Republic of China (Global 1<sup>st</sup> in WPG) and India (Global 4<sup>th</sup> in WPG) with 36.3% and 5.8% WPG capacity share respectively. Along with low GHG emission advantage, renewable energy solutions like WPG systems are needed to remain feasible by proposing economical generation costs through superior reliability and minimal cost of maintenance to facilitate the decarbonization of worldwide energy systems to a greater extent.

Murali et al. scrutinized and calculated the credible sites for offshore WPG. The economic applicability was also assessed. Nagababu et al. measured the offshore WPG ability in India and calculated it with the OSCAT satellite statistics. Singh and Kumar S.M. attempted the assessment of the offshore WPG capability and reduce the generation expenditures. The development of financial effectiveness of the Indian offshore WPG enquires more study aids the green switch of the Indian electricity segment.

The present research concentrates on expanding the yearly profit of a WPG farm in Kayathar of Tamil Nadu with metaheuristic techniques like Genetic Algorithm (GA) and Binary Particle Swarm Optimization Algorithm (BPSOA). The optimization outcomes have been compared to assess their relative efficiency.

### 2. Objective Formulation

The power generated by a Wind Turbine (WT) can be computed as per Eq. (1).

$$P_{WT} = \frac{1}{2} \rho_{air} A \vartheta^3 C_{Betz} cos \varphi \tag{1}$$

where  $P_{WT}$  indicates the generated power,  $\rho_{air}$  stands for the density of the flowing wind, A is the swept area, v signifies the speed of air,  $C_{Betz}$  represents the Betz factor and  $\varphi$  denotes the angular defect of the yaw system. The objective function can be computed in Eq. (2).

$$Maximize T = [K - L] \times P_{yr}$$
<sup>(2)</sup>

Where T symbolizes the yearly profit, K implies the selling charge per unit of wind energy, L signifies the generation charge per unit of WPG and  $P_{yr}$  designates the annual generated wind energy. The present study considered the WPG expenditure function acknowledged by Wilson et al. (2018) for estimating the yearly profit of a WPG farm in Kayathar, Tamil Nadu. The airflow form deemed in the current study has been displayed in Fig. (4).

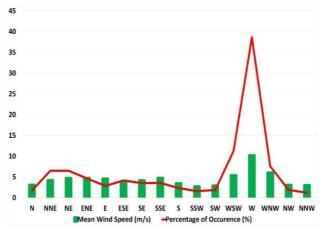


Figure 4. Wind Flow Form for Kayathar, India

The layouts considered have been exhibited in Figs. (5)-(7). One layout is without any obstruction and others are with obstructions within their bounds.




Figure 5. Layout 1 of 2000 m x 2000 m




Figure 6. Layout 2 with One Obstruction of 1000 m x 1000 m




Figure 7. Layout 3 with Two Obstructions of 500 m x 500 m

# 3. Genetic Algorithm

GA is a bio-inspired metaheuristic technique to suggest outcomes for optimization problems by characterizing the development of natural partiality. It has been utilized in numerous technical domains. The algorithm has been described as follows.

- 1. Ascertain the vital elements like populace level and repetition amount.
- 2. Initiate the populace indiscriminately.
- 3. Inspect the appositeness of individual chromosomes.

- 4. Commence the crossover procedure.
- 5. Complete the mutation method.

6. Appraise the fittingness of the novel components formed by crossover and mutation methods.

7. Specify the most improved outcome regarding the choice-maker's preference.

# 4. Binary Particle Swarm Optimization Algorithm

Particle swarm intelligence represents the common conduct of a set of bees by connecting the necessary information associated with the universal and local optimum outcomes. The Binary Particle Swarm Optimization is a modified form of particle swarm optimization algorithm that considers all components as threads of bits. The site of a particle is reviewed through the velocity computation. The algorithm is described in the following way.

- 1. Arbitrarily produce a rudimentary population.
- 2. Aimlessly form the essential velocities within the limitations.
- 3. Allot the preliminary values for local and global finest sites.
- 4. Calculate the weights expected for velocity creation.
- 5. Modify the velocities of the particles consequently.
- 6. Swap the positions of the particles observing the velocities.
- 7. Terminate if the concluding circumstances are achieved, else restore to stage 3.

## 5. Results and Discussions

In this paper, the highest count of recurrences has been deemed as 50. Populace magnitude has been considered as 20. A 1500 W turbine with a rotor diameter of 77 m has been involved. For reducing the wake deficiency, the gap between two adjacent WTs has been kept at 308 m. The WPG cost-linked factors and their values compulsory for computing the generation cost function have been deemed as defined by Bhattacharjee et al. (2021). The optimal layout plans have been displayed in Figs. (8)-(13).

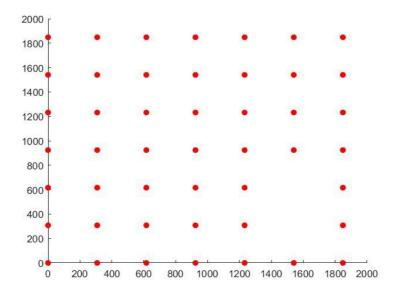


Figure 8. Optimal Placement of Wind Turbines Using Genetic Algorithm for Layout 1

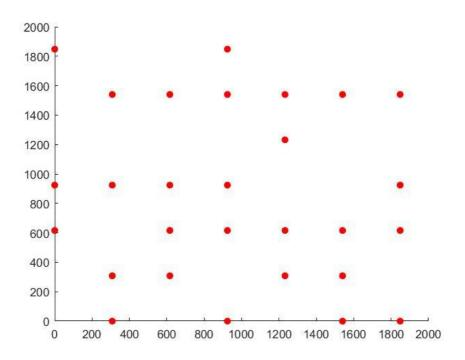


Figure 9. Optimal Placement of Wind Turbines Using Binary Particle Swarm Optimization Algorithm for Layout 1

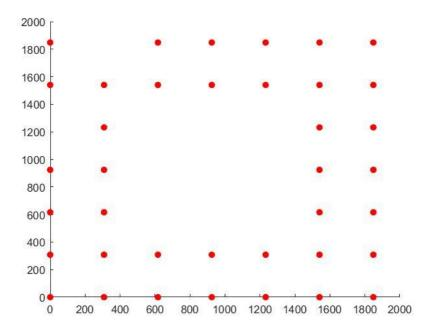


Figure 10. Optimal Placement of Wind Turbines Using Genetic Algorithm for Layout 2

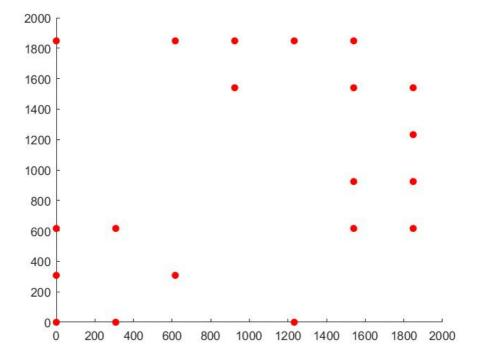


Figure 11. Optimal Placement of Wind Turbines Using Binary Particle Swarm Optimization Algorithm for Layout 2

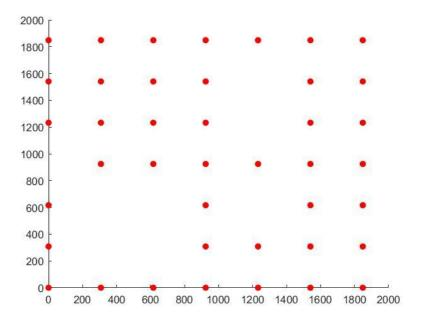


Figure 12. Optimal Placement of Wind Turbines Using Genetic Algorithm for Layout 3

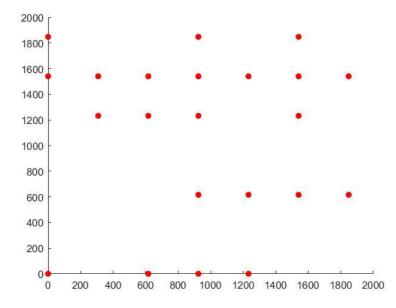


Figure 13. Optimal Placement of Wind Turbines Using Binary Particle Swarm Optimization Algorithm for Layout 3

The vending charge for WPG has been deemed as USD 0.033/kWh. The optimum values of yearly profit and subsequent tally of WTs achieved by both the algorithms have been shown in Table 1.

Optimization Method	Optimal Yearly Profit for Layout 1 (in USD)	Amount of Wind Turbines	Optimal Yearly Profit for Layout 2 (in USD)	Optimal Amount of Wind Turbines Layout 2	Profit for Layout 3	
Genetic Algorithm	9407.8	47	7902.4	38	8660.0	41
Binary Particle Swarm Optimization Algorithm	6256.4	28	5041.8	20	5451.5	22

Table 1 Comparison of Optimum Results

The research outcomes authorize the superiority of the Genetic Algorithm approach over the Binary Particle Swarm Optimization Algorithm approach for three layouts as it achieved a higher yearly profit as shown in Table 1.

The enlarged productivity of the wind farm allows the enhanced sustainability of the WPG ventures and reinforces the progression of emission manipulation for the power generation businesses. The capable location of WTs by the projected optimization approach can benefit the WPG trades to attain elevated fiscal reimbursements without escalating the layout region and evading added outlay in terrestrial possessions.

## 6. Conclusion

International associations are persistently attempting to reduce the application of fossil fuels and use the renewable resources of energy efficiently as proposed by the Paris accord of 2015. The research work intends to increase the annual profit of a WPG farm at Kayathar, India. Metaheuristic techniques like Genetic Algorithm and Binary Particle Swarm Optimization Algorithm have been used to optimize three randomly selected terrain layouts. The optimization outcomes authorize the higher appropriateness of the Genetic Algorithm over the Binary Particle Swarm Optimization Technique for enhancing the considered objective.

The current research can originate unsullied chances for wind farm design enhancement and fiscal stability of wind power ventures.

### Acknowledgement

The first author admits the economic help of Jadavpur University, India for supporting the current study.

### References

- [1] Bhattacharjee, P., Jana, R., & Bhattacharya, S. (2021). A Comparative Analysis of Genetic Algorithm and Moth Flame Optimization Algorithm for Multi-Criteria Design Optimization of Wind Turbine Generator Bearing. *ADBU Journal of Engineering Technology*, 10.
- [2] Bhattacharjee, P., Jana, R., & Bhattacharya, S. (2021). A Comparative Study of Dynamic Approaches for Allocating Crossover and Mutation Ratios for Genetic Algorithm-based Optimization of Wind Power Generation Cost in Jafrabad Region in India. Proceedings of International Conference on "Recent Advancements in Science, Engineering & Technology, and Management", (pp. 41-44). Jaipur, India.
- [3] Bhattacharjee, P., Jana, R., & Bhattacharya, S. (2021). A Relative Analysis of Genetic Algorithm and Binary Particle Swarm Optimization for Finding the Optimal Cost of Wind Power Generation in Tirumala Area of India. *ITM Web of Conferences*, 03016. doi:10.1051/itmconf/20214003016
- [4] Bhattacharjee, P., Jana, R., & Bhattacharya, S. (2021). An Enhanced Genetic Algorithm for Annual Profit Maximization of Wind Farm. *Applied Informatics in Economy and Information Technology: "e-Society 2021 - Knowledge and Innovation: the Online Era"*. Bucharest, Romania.
- [5] Bhattacharjee, P., Jana, R., & Bhattacharya, S. (2021). An Improved Genetic Algorithm for Yearly Profit Maximization of Wind Power Generation System. *The 31st ACM SIGDA University Demonstration*. New York, USA.
- [6] Bhattacharjee, P., Jana, R., & Bhattacharya, S. (2021). Design Optimization of Cam in Computer-Aided Simulation Applications using Taguchi's Experimentation Method. *International Journal of Electrical and Computer System Design*. Retrieved from http://ijecsd.com/index.php/archive?id=69
- [7] Bhattacharjee, P., Jana, R., & Bhattacharya, S. (2021). Design Optimization of Simple Harmonic and Cycloidal Motion Cams. *1st National Conference on Applied Science and Advanced Materials.*
- [8] Bhattacharjee, P., Jana, R., & Bhattacharya, S. (2021). Maximizing the Yearly Profit of an Indian Nearshore Wind Farm. *First International Conference on Applied Engineering and Natural Sciences*. Konya, Turkey.
- [9] Bhattacharjee, P., Jana, R., & Bhattacharya, S. (2021). Multi-Objective Design Optimization of Wind Turbine Blade Bearing. *Invertis Journal of Science & Technology*, 14(3), 114-121. doi:10.5958/2454-762X.2021.00012.3
- [10] Bhattacharjee, P., Jana, R., & Bhattacharya, S. (2021). Optimizing Offshore Wind Power Generation Cost in India. *Third New England Chapter of AIS (NEAIS)*

*Conference*. Boston, Massachusetts. Retrieved March 20, 2022, from https://aisel.aisnet.org/neais2021/13/

- [11] Bhattacharjee, P., Jana, R., & Bhattacharya, S. (2021). Realizing The Optimal Wind Power Generation Cost in Kayathar Region of India. *International Conference on Information, Communication and Multimedia Technology - 2021 (ICICMT - 2021)*. Madurai.
- [12] Bhattacharjee, P., Jana, R., & Bhattacharya, S. (2022). A Relative Assessment of Genetic Algorithm and Binary Particle Swarm Optimization Algorithm for Maximizing the Annual Profit of an Indian Offshore Wind Farm. Second International Conference on Applied Engineering and Natural Sciences. Konya, Turkey.
- [13] Bhattacharjee, P., Jana, R., & Bhattacharya, S. (2022). An Enriched Genetic Algorithm for Expanding the Yearly Profit of Wind Farm. Second International Symposium on Intelligence Design (ISID 2022). Tokyo, Japan.
- [14] Bhattacharjee, P., Jana, R., & Bhattacharya, S. (2022). Augmenting the Yearly Profit of Wind Farm. *The 14th Regional Conference on Electrical and Electronics Engineering of Chulalongkorn University.* Bangkok, Thailand.
- [15] Chaurasiya, P. K., Warudka, V., & Ahmed, S. (2019). Wind energy development and policy in India: A review. *Energy Strategy Reviews*, 24, 342-357. doi:10.1016/j.esr.2019.04.010
- [16] Duggirala, A., Jana, R., Shesu, R., & Bhattacharjee, P. (2018). Design optimization of deep groove ball bearings using crowding distance particle swarm optimization. *Sādhanā*, 43(1). doi:10.1007/s12046-017-0775-9
- [17] Enerdata. (2020). *Global Energy Statistical Yearbook*. Retrieved September 05, 2020, from Enerdata: https://yearbook.enerdata.net/
- [18] Global Wind Energy Outlook. (2014). Retrieved September 06, 2020, from Global Wind Energy Council: http://www.gwec.net/wpcontent/uploads/2014/10/GWEO2014\_WEB.pdf
- [19] GWEC Global Wind Report 2019. (n.d.). Retrieved September 06, 2020, from Global Wind Energy Council: https://gwec.net/global-wind-report-2019/
- [20] Huang, H. (2007). Distributed Genetic Algorithm for Optimization of Wind Farm Annual Profits. *The 14th International Conference on Intelligent System Applications to Power Systems, ISAP 2007.* Kaohsiung, Taiwan. doi:10.1109/isap.2007.4441654
- [21] International Energy Agency. (2020, June 11). The impact of the Covid-19 crisis on clean energy progress. Retrieved July 30, 2021, from https://www.iea.org/articles/the-impact-of-the-covid-19-crisis-on-clean-energyprogress

- [22] Jana, R., & Bhattacharjee, P. (2017). A multi-objective genetic algorithm for design optimisation of simple and double harmonic motion cams. *International Journal* of Design Engineering, 7(2), 77-91. doi:10.1504/ijde.2017.089639
- [23] Khosa, F., Zia, M., & Bhatti, A. (2015). Genetic algorithm based optimization of economic load dispatch constrained by stochastic wind power. 2015 International Conference on Open Source Systems & Technologies (ICOSST).
- [24] Liu, J., Mei, Y., & Li, X. (2016). An Analysis of the Inertia Weight Parameter for Binary Particle Swarm Optimization. *IEEE Transactions on Evolutionary Computation, 20*(5), 666–681. doi:10.1109/tevc.2015.2503422
- [25] Mani Murali, R., Vidya, P., Modi, P., & Jaya Kumar, S. (2014). Site selection for offshore wind farms along the Indian coast. *Indian Journal of Geo-Marine Sciences*, 43(7), 1401-1406.
- [26] Nagababu, G., Simha R, R., Naidu, N. K., Kachhwaha, S. S., & Savsani, V. (2016). Application of OSCAT satellite data for offshore wind power. 5th International Conference on Advances in Energy Research, ICAER 2015. 90, pp. 89 – 98. Mumbai, India: Energy Procedia. doi:10.1016/j.egypro.2016.11.173
- [27] Renewable Power Generation Costs in 2017. (n.d.). Retrieved September 07, 2020, from International Renewable Energy Agency: http://www.irena.org/publications/2018/Jan/Renewable-power-generation-costsin-2017
- [28] Roy, C., & Das, D. (2021). A hybrid genetic algorithm (GA)–particle swarm optimization (PSO) algorithm for demand side management in smart grid considering wind power for cost optimization. *Sādhanā*, 46(2).
- [29] Saroha, S., & Aggarwal, S. (2014). Multi step ahead forecasting of wind power by genetic algorithm based neural networks. 2014 6th IEEE Power India International Conference (PIICON).
- [30] Shin, H., & Lee, K. (2016). Optimal design of a 1 kW switched reluctance generator for wind power systems using a genetic algorithm. *IET Electric Power Applications*, 10(8), 807-817.
- [31] Singh, R., & Kumar S.M., A. (2018). Estimation of Off Shore Wind Power Potential and Cost Optimization of Wind Farm in Indian Coastal Region by Using GAMS. 2018 International Conference on Current Trends Towards Converging Technologies (ICCTCT).
- [32] Şişbot, S., Turgut, Ö., Tunç, M., & Çamdalı, Ü. (2010). Optimal positioning of wind turbines on Gökçeada using multi-objective genetic algorithm. *Wind Energy*, 13(4), 297-306.
- [33] Sitharthan, R., Swaminathan, J., & Parthasarathy, T. (2018). Exploration of Wind Energy in India: A Short Review. 2018 National Power Engineering Conference (NPEC). IEEE. doi:10.1109/npec.2018.8476733

- [34] Statistical Review of World Energy. (2020). Retrieved September 05, 2020, from BP: https://www.bp.com/en/global/corporate/energy-economics/statistical-review-ofworld-energy.html
- [35] Turing, A. (2004). Computing Machinery and Intelligence (1950). In *The Essential Turing*. Oxford University Press. doi:10.1093/oso/9780198250791.003.0017
- [36] Viet, D., Phuong, V., Duong, M., & Tran, Q. (2020). Models for Short-Term Wind Power Forecasting Based on Improved Artificial Neural Network Using Particle Swarm Optimization and Genetic Algorithms. *Energies*, 13(11), 2873.
- [37] Wilson, D., Rodrigues, S., Segura, C., Loshchilov, I., Hutter, F., Buenfil, G., . . . Cussat-Blanc, S. (2018). Evolutionary computation for wind farm layout optimization. *Renewable Energy*, 126, 681-691. doi:10.1016/j.renene.2018.03.052
- [38] Wu, Z., & Wang, H. (2012). Research on Active Yaw Mechanism of Small Wind Turbines. *Energy Procedia*, 16, 53–57. doi:10.1016/j.egypro.2012.01.010